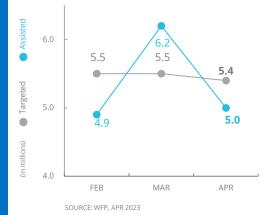
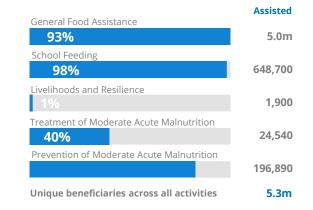
PEOPLE ASSISTED General Food Assistance



OPERATIONAL PROFILE By Activity







33,430 mt

Food distributed



USD 4.5 m

Cash-based transfer disbursed

The designations employed and the presentation of material on

The designations employed and the presentation or material on this map do not imply the expression of any opinion whatsoever on the part of WFP concerning the legal or constitutional status of any country, territory, city or sea or concerning the delimitation of its frontiers or boundaries.

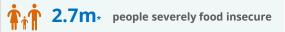
© World Food Programme 2023

© World Food Programme 2023



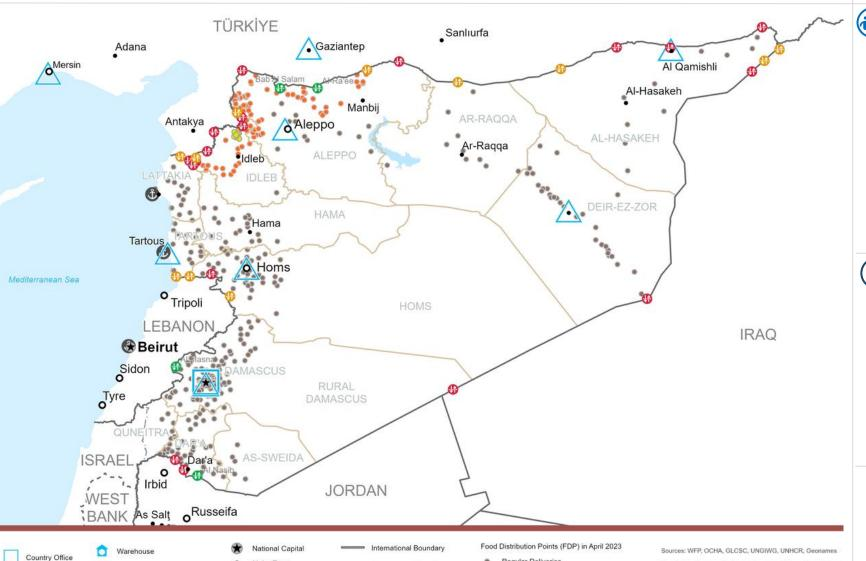
FOOD SECURITY 2023







SOURCE: Humanitarian Needs Overview 2023 and Whole of Syria Food Security Sector *Are included in the number of food insecure people



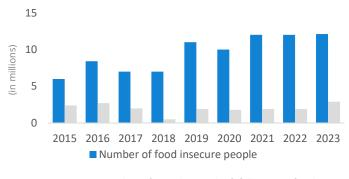
Regular Deliveries

Cross-Border Deliveries

Approx. 61% of total FDPs are displayed on this map.

Cross-Line Deliveries

FOOD SECURITY TREND



■ Number of people at risk of falling into food insecurity

FUNDING

Interim Syria Country Strategic Plan (ICSP)

May - October 2023

us\$**814.3m**

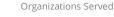
Net funding requirements

2023 RESPONSE

Requirements: US\$1.5b

UN HUMANITARIAN AIR SERVICE (UNHAS)









WFP EMERGENCY CLASSIFICATION:



Corporate Attention



Field Office

Open Border Crossings

Open Border Crossings

Closed Border Crossings

0

SAVING LIVES **CHANGING** LIVES

Governorate Boundary

Armistice Boundary