General Food Assistance 7.0 5.6 5.0 **3.4** NOV DEC JAN

SOURCE: WFP, JAN 2023

1

Country Office

Warehouse

Open Border Crossings

Open Border Crossings

Closed Border Crossings

O Major Town

Intermediate Town

OPERATIONAL PROFILE By Activity

Treatment of Moderate Acute Malnutrition

Prevention of Moderate Acute Malnutrition

Unique beneficiaries across all activities

60%

38%





0

11,500

170,340

3.6m

Regular Deliveries

Cross-Border Deliveries

Approx. 67% of total FDPs are displayed on this map.

O Cross-Line Deliveries



OPERATIONAL PROFILE

By modality

31,970 mt

Food distributed



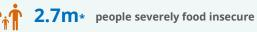
USD 3.5 m

Cash-based transfer disbursed



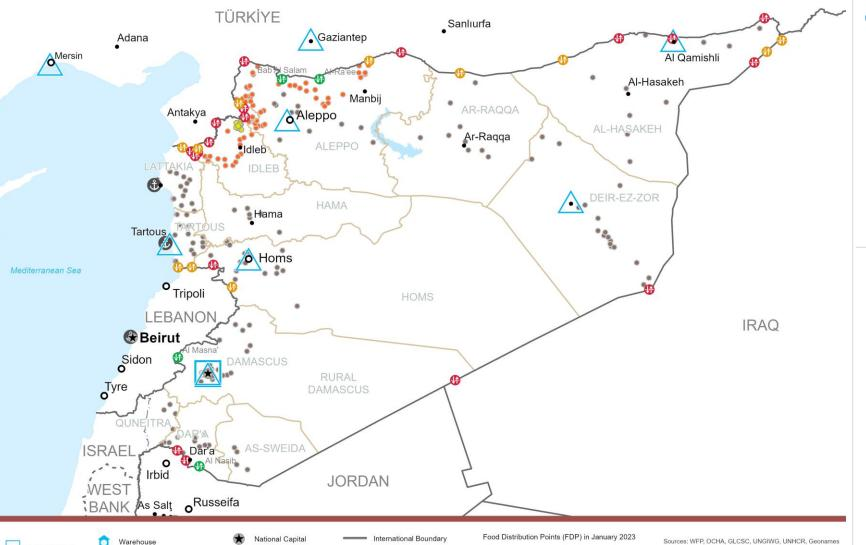
FOOD SECURITY 2023



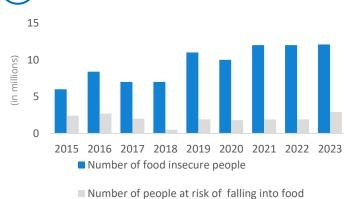




SOURCE: Humanitarian Needs Overview 2023 and Whole of Syria Food Security Sector *Are part of the 12.1mi food insecure people



FOOD SECURITY TREND



FUNDING

Interim Syria Country Strategic Plan (ICSP)

February - July 2023

US\$670.4m

insecurity

Net funding requirements

2023 RESPONSE

Requirements: US\$1.5b



The designations employed and the presentation of material on

The designations enhiptive and the presentation on material on this map do not imply the expression of any opinion whatsoever on the part of WFP concerning the legal or constitutional status of any country, territory, city or sea or concerning the delimitation of its frontiers or boundaries.

© World Food Programme 2023

© World Food Programme 2023

UN HUMANITARIAN AIR SERVICE (UNHAS)



Passengers Transported



DEC

IAN NOV DEC

WFP EMERGENCY CLASSIFICATION:



Corporate Attention

SITUATION REPORT and COUNTRY BRIEF

Armistice Boundary